STOCKBROKING LTD ABN 95 092 989 083 | AFSL 247 100 Participant of ASX, Chi-X, Sydney Stock Exchange

STATE ONE


Level 14 172 St Georges Terrace PERTH WA 6000 PO Box 7625 CLOISTERS SQUARE WA 6850 ROYAL EXCHANGE NSW 1225 P: +61 8 9288 3388

Suite 606, Level 6 83 York Street SYDNEY NSW 2000 PO Box R1931 P: +61 2 9024 9100

Daily Resources Overview

Indices	Current	+/-	%	Previous	UpdateTime	WkClose	MthClose				
COMEX											
Gold - Feb 18	1353.6	23.2	1.74	1330.4	14/02/18 16:00:00	1315.7	1348.5				
Silver - Mar 18	16.825	0.297	1.8	16.528	14/02/18 16:00:00	16,139	17.315				
Copper - Mar 18	3.2345	0.072	2.28	3.1625	14/02/18 16:00:00	3.0335	3.201				
NYMEX											
Platinum - Jan 18	998.8	23.1	2.37	975.7	14/02/18 16:00:00	961.5	1005.7				
Palladium - Mar 18	997.1	16.4	1.67	980.7	14/02/18 16:00:00	963.35	1027.25				
LONDON METAL											
Gold (AM Fix)	1330.75	1.35	0.1		15/02/18 07:24:19	1316.05	1343.35				
Gold (PM Fix)	1336.25	10.9	0.82	1325.35	15/02/18 07:24:19	1314.1	1345.05				
ENERGY											
WTI - Jan 18	60.62	1.59	2.69		14/02/18 16:00:02	58.99	64.77				
Brent Crude Oil	64.38	-0.02	-0.03	64.4	14/02/18 17:12:02	62.6	68.867				
CBT											
Wheat - Mar 18	469		-1		14/02/18 13:30:57	456.25	451.5				
Soybean - Jan 18	1028.75	6.5	0.64		14/02/18 13:30:54	987.75	996				
Corn - Mar 18	367.25	0.5	0.14	366.75	14/02/18 16:03:46	365.75	361.25				
OTHER											
Iron Ore (China Port)	78	0	0		15/02/18 09:05:45	78	73				
Coal (ICE-GC Newcast	e) 101.65	8.1	8.66	93.55	15/02/18 09:05:45	93.15	104.35				
LME Indicative											
Copper - Cash	7120.75	176	2.53	6944.75	14/02/18 18:50:00	6711.75	7078.75				
Copper - 3Mth	7163	175	2.5	6988	14/02/18 18:59:59	6755	7118				
Lead - Cash	2582	17.5	0.68		14/02/18 18:50:00	2536	2620.5				
Lead - 3Mth	2579	18	0.7		14/02/18 18:59:53	2534	2612				
Zinc - Cash	3591	98.5	2.82		14/02/18 18:50:00	3412	3595.5				
Zinc - 3Mth	3567.5	97.5	2.81	3470		3385	3540				
Aluminum - Cash	2174.25	42.5	1.99	2131.75	14/02/18 18:50:00	2120.75	2219				
Aluminum 3Mth	2177.5	38.5	1.8		14/02/18 18:58:47	2123	2219.5				
Nickel - Cash	14056	648	4.83		14/02/18 18:50:00	12932.5	13559.5				
Nickel - 3Mth	14100	650	4.83		14/02/18 18:59:34	12970	13600				
Tin - Cash	21650	62	0.29		14/02/18 18:50:00	21125	21855				
Tin - 3Mth	21550	50	0.23	21500	14/02/18 18:50:00	21025	21680				

No International Markets : International Markets - World Interest Rates 🛛 😨 🔽											
Category World Interest Rates 🔹											
Indices	Current	+/-	%	Previous	UpdateTime	WkClose	MthClose				
United States	;										
T-Note 5 Year	2.6336	0.0935	3.68	2.5401	14/02/18 16:59:40	2,545	2.5172				
T-Note 10 Year	2.9049	0.0764	2.7	2.8285	14/02/18 16:58:43	2.8557	2.7091				
United Kingdom											
UK Gilt 5 Year	1.1192	0.0077	0.69	1.1115	14/02/18 18:55:00	1.0558	1.0184				
UK Gilt 10 Year	1.6386	0.0232	1.44	1.6153	14/02/18 18:55:00	1.5743	1.5111				

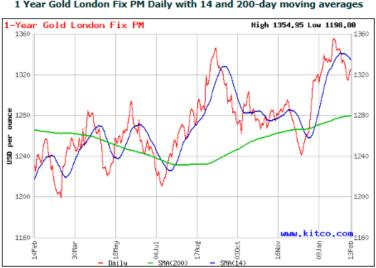


PRECIOUS METALS COMMENTARY


Gold prices ended the U.S. day session sharply up and hit a two-week high Wednesday. A slumping U.S. dollar index this week and chart-based buying were featured. Buy stop order were triggered in the gold and silver futures markets when near-term technical resistance levels were breached. April Comex gold futures were last up \$27.00 an ounce at \$1,357.40. March Comex silver was last up \$0.367 at \$16.895 an ounce.

A volatile day in the U.S. stock market also helped to lift safe-haven gold. The big U.S. economic report of the week on Wednesday saw the consumer price index report come in hotter than expected. CPI for January came in at up 0.5% from December and up 2.1%, year-on-year. The closely watched "core" rate (minus food and energy prices) came in at up 0.3% from December and up 1.8%, year-on-year. The consensus forecasts for CPI were at up 0.4% from December and up 1.9% year-on-year. The core inflation rate was seen coming in at up 0.2% from December and up 1.7%, year-on-year.

The CPI report falls into the camp of the U.S. monetary policy hawks, who would like to see the Federal Reserve raise interest rates at a faster pace: likely four small increases in 2018. Gold prices initially sold off on the CPI data. However, when the stock market sold off and became volatile the gold market quickly moved higher. It could also be that on second-thought the market place did not deem the CPI report as indicating problematic inflation is on the horizon. A downbeat U.S. retail sales report on Wednesday also helped to rally the gold and silver markets. That report favoured the U.S. monetary policy doves. The other outside market on Wednesday saw Nymex crude oil prices higher. Still, the big increase in U.S. shale oil production is likely to limit the upside in oil markets in the coming weeks. Source: Kitco



1 Year Gold London Fix PM Daily with 14 and 200-day moving averages




US Market

Wall Street is powering more than 1 per cent higher in afternoon trade after shaking off early jitters as investors digested inflation data. Prices rose by a quicker-than-forecast 2.1 per cent year-on-year in January for the headline inflation reading, while the core measure that strips out volatile food and energy was steady at 1.8 per cent. Stocks initially turned south on the view the pace of inflation would quicken the expected pace of monetary tightening by the Federal Reserve this year, but soon steadied and motored higher.

The S&P 500 was up 1.1 per cent in mid-afternoon trade at 2,691.70. The Dow Jones Industrial Average gained 0.8 per cent to 24,840 and the Nasdaq Composite added 1.6 per cent to 7,124. Bonds sold off as investors priced in the likelihood of higher interest rates. The yield on the benchmark 10-year US Treasury crossed was up 6.4 basis points to 2.91 per cent, around its highest level in four years. However, the dollar index, a measure of the greenback against a weighted basket of peer currencies, was down 0.6 per cent at 89.16.



NASDAQ Daily Chart (Source: Thomson Reuters)

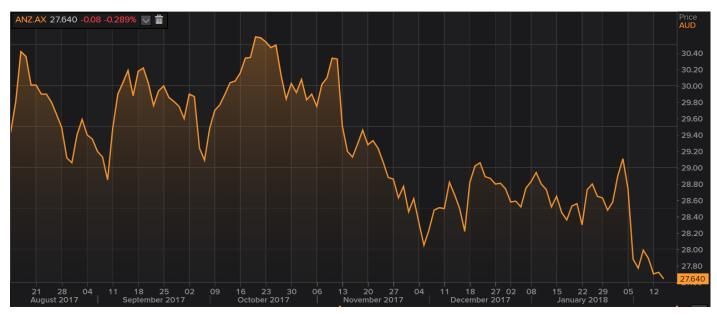


Australia Market

The S&P/ASX 200 declined by 14 points or by 0.3 per cent and reached to 5841 points while All Ordinaries declined by 16 points or by 0.3 per cent and traded at 5940 points.

CBA fell by 3 per cent and traded at \$73.98 as it started to trade without taking into account its latest dividend pay-out. ANZ declined by 0.3 per cent and NAB rose by 0.4 per cent and traded at \$27.64 and at \$28.90 respectively Myer shares also rose by 1.9 per cent after a sudden departure of its chief executive Richard Umbers. Domino's Pizza dropped by 6.1 per cent and closed at \$46.50 after reporting a 5.5 per cent of jump in its half year profit but also revised its expectations for growth in its network of Australia and New Zealand stores.

Computershare jumped by 4.9 per cent and was recorded at \$17.29 as it delivered a 14 per cent rise in net profit of \$171.2 million for the first half of FY18. IAG and CSL climbed by 3.2 per cent and 5.1 per cent and traded at \$7.50 and \$149.29 respectively.



ANZ Daily Chart (Source: Thomson Reuters)



General Advice Warning

The contents of this document have been prepared without taking account of your objectives, financial situation or needs. You should, before taking any action to acquire or deal in, or follow a recommendation (if any) in respect of any of the financial products or information mentioned in this document, consult your own investment advisor to consider whether that is appropriate having regard to your own objectives, financial situation and needs. Whilst State One Stockbroking Ltd believes information contained in this document is based on information which is believed to be reliable, its accuracy and completeness are not guaranteed and no warranty of accuracy or reliability is given or implied and no responsibility for any loss or damage arising in any way for any representation, act or omission is accepted by State One Stockbroking Ltd or any officer, agent or employee of State One Stockbroking Ltd. If applicable, you should obtain the Product Disclosure Statement relating to the relevant financial product mentioned in this document (which contains full details of the terms and conditions of the financial product) and consider it before making any decision about whether to acquire the financial product.

Disclosure

The directors and associated persons of State One Stockbroking Ltd may have an interest in the financial products discussed in this document and they may earn brokerage, commissions, fees and advantages, pecuniary or otherwise, in connection with the making of a recommendation or dealing by a client in such financial products. State One Stockbroking Ltd has also received a commission on the preparation of this research note. The Research Analyst who prepared this report hereby certifies that the views expressed in this research document accurately reflect the analyst's personal views about the company and its financial products. The research analyst has not been and will not be receiving direct or indirect compensation for expressing the specific recommendations or views in this report. This research at all times remains the property of State One Stockbroking Ltd. And as such cannot be reprinted, distributed, copied, posted on the internet, in part or whole, without written prior approval from the Executive Director of State One Stockbroking Ltd.

Alan Hill Executive Chairman Phone: +61 8 9288 3388 ahill@stateone.com.au

Morris Levitzke Equities Advisor Phone: +61 8 9288 3315 <u>mlevitzke@stateone.com.au</u>

Dawn Chia Business Development Manager Phone: +61 8 9288 3336 Dawn.Chia@stateone.com.au Ric Heydon Equities & Derivatives Advisor Phone: +61 8 9288 3307 rheydon@stateone.com.au

Graeme Johnson Equities & Derivatives Advisor Phone: +61 8 9288 3316 gjohnson@stateone.com.au

David Zhang Equities Advisor Phone: +61 2 9024 9130 dzhang@stateone.com.au Mark Sullivan Institutional Dealer Phone: +61 2 9024 9134 <u>msullivan@stateone.com.au</u>

Yitz Barber Equities Advisor Phone: +61 2 9024 9107 ybarber@stateone.com.au

David Brennan Senior Investment Analyst Phone: +61 2 9024 9142 <u>dbrennan@stateone.com.au</u> Thomas Tan Equities Advisor Phone: +61 2 9024 9131 ttan@stateone.com.au

Tammie Wong Equities Advisor Phone: +61 2 9024 9133 twong@stateone.com.au

Disclosure: State One Stockbroking Ltd ABN 95 092 989 083 is holder of AFS Licence Number 247100 and an ASX and Chi-X Market Participant. State One Stockbroking Ltd and/or its associated entities, directors, authorised representatives, employees and associated persons of State One may have an interest in the financial products discussed in this document and they may earn brokerage, commissions, fees and advantages, pecuniary or otherwise, in connection with the making of a recommendation or dealing by a client in such financial products. Further, State One Stockbroking Ltd and/or its affiliated companies may have acted as manager or co-manager of a public offering of any such securities or may have provided corporate finance to the companies referred to in the report. Whilst State One Stockbroking Ltd and no warranty of accuracy or reliability is given or implied and no responsibility for any loss or damage arising in any way for any representation, act or omission is accepted by State One or any officer, agent or employee of State One Stockbroking Ltd or any related company. Nor do they accept any liability or responsibility arising in any way (including negligence) for errors in, or omissions from, this document or advice.