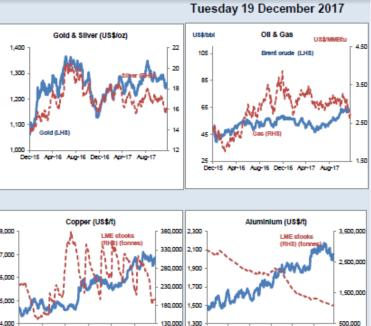
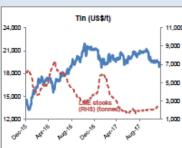
STATE ONE

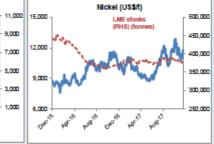
ABN 95 092 989 083 | AFSL 247 100 Participant of ASX, Chi-X, Sydney Stock Exchange Level 14 172 St Georges Terrace PERTH WA 6000 PO Box 7625 CLOISTERS SQUARE WA 6850 P: +61 8 9288 3388 Suite 606, Level 6 83 York Street SYDNEY NSW 2000 PO Box R1931 ROYAL EXCHANGE NSW 1225 P: +61 2 9024 9100

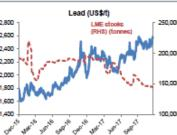
Daily Resources Overview

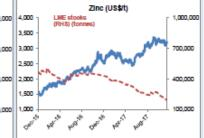
Commodity price mo Commodity	vement Price	1D %ch	1M %ch	1Y %ch	YTD %ch	_
Precious Metals (COMEX)						
Gold (US\$/oz)	1261.60	0.6	-1.9	11.4	10.0	
Silver (US\$/oz)	16.13	0.7	-6.8	0.2	1.4	
Platinum (US\$/oz)	910.20	2.4	-4.5	-1.8	0.7	
Industrial Metals (LME)						
Copper (US\$/t)	6874.25	0.3	1.9	22.1	24.5	
Aluminium (US\$/t)	2056.50	0.3	-1.4	19.3	20.7	
Lead (US\$/t)	2584.50	1.5	6.6	15.9	29.3	
Zinc (US\$/t)	3190.00	-0.5	-0.8	17.7	24.7	
Tin (US\$/t)	19350.00	1.0	-0.6	-8.9	-8.4	
Nickel (US\$/t)	11778.00	2.2	2.3	5.9	18.2	
Bulks						
Iron Ore (US\$/t)	71.79	-0.6	16.3	-3.5	-4.7	
Coking Coal (US\$/t)	236.10	0.0	25.9	-9.4	4.5	L
Thermal Coal (US\$/t)	96.78	-0.1	-2.6	8.7	2.5	
Energy						
Brent Crude (US\$/bbl)	63	0.3	1.4	10.9	8.2	
Natural Gas (US\$/MMBtu)	2.73	3.8	-14.3	-19.7	-25.7	8,
Uranium (US\$/lb)	24.60	0.0	2.1	11.6	20.3	
Softs	24.00	0.0	2.1	11.0	20.0	7,
	421	0.5	-5.2	-11.6	-12.0	
Wheat (USd/bu)	14	0.5	-0.2	-23.5	-12.0	6,
Sugar (USd/lb)						
Com (USd/bu)	347	-0.1	-2.3	-12.2	-10.8	5,
Soy (USd/bu)	973	-0.6	-2.9	-4.0	-1.7	
Cotton (USd/lb)	75	-0.9	7.8	5.9	6.4	4,
Other						
CRB Comdty Index	430	0.2	0.2	1.0	1.7	
Global resource shar	e price mo	vement				L
Company Name	Sector	1D %ch	1M %ch	1Y %ch	YTD %ch	
Barrick Gold	Gold	1.8	1.8	0.3	-10.4	
Newmont	Gold	2.2	1.2	15.8	7.6	24
Goldcorp	Gold	0.1	-7.7	-1.2	-9.0	
Anglo Platinum	Platinum	0.9	-9.5	34.5	31.8	21
Anglo American	Diversified	5.0	3.2	30.7	27.6	
BHP Billiton PLC	Diversified	1.0	4.2	12.6	12.7	18
Rio Tinto PLC	Diversified	1.3	3.6	18.8	16.3	
Teck Resources	Diversified	1.2	12.4	15.4	17.1	15
Glencore	Diversified	1.9	4.6	40.0	35.5	
Vale	Iron Ore	2.6	14.9	36.4		12
Fortescue	Iron Ore	2.0	4.0	-18.3	47.4	
South32	Diversified	1.6		-18.3	-16.8	
			-0.9		18.9	L
China Shenhua	Coal	2.4	2.6	56.0	57.7	
Freeport McMoRan	Copper	2.2	25.2	25.5	31.5	Г
Antofagasta	Copper	2.0	-0.2	41.6	40.6	2,8
Alcoa	Aluminium	4.6	2.7	51.6	58.7	2.6
Chinalco	Aluminium	5.6	-0.6	67.8	66.3	
Rusal	Aluminium	5.4	-3.8	60.6	61.6	2,4
Norilsk Nickel	Nickel	1.3	-1.7	4.7	8.4	2,2
Timah PT	Tin	1.3	-9.7	-31.2	-26.0	2,0
Boliden	Zinc	2.7	-0.4	10.2	16.6	1,8
Cameco	Uranium	2.9	11.3	-7.9	-5.0	1,6
Arcelor Mittal	Steel	2.1	12.8	19.3	26.8	1,4
Commodity currency exchange rates (note: red = weakness against US\$)						
Cross-rate	Spot	1D %ch	1M %ch	1Y %ch	YTD %ch	1
AUD/USD	0.77	0.3	1.5	5.8	6.4	L
USD/ZAR	12.75	2.8	10.2	10.9	7.8	
USD/BRL	3.29	0.4	-1.0	2.5	-1.0	
USD/CAD	1.29	0.0	-0.4	4.2	4.4	
USD/RUB	58.66	0.2	1.2	5.5	4.9	
USD/CNY	6.62	-0.1	0.3	5.2	5.0	
LME warehouse inventories						
Commodity	Tonnes	1D %ch	1M %ch	1Y %ch	YTD %ch	
Copper	196,725	0.8	-20.6	-35.9	-38.9	
Aluminium	1,105,900	0.0	-4.5	-47.8	-49.9	
Lead	143,875	-0.5	-1.4	-23.1	-26.2	
Zinc	191,900	-1.0	-15.4	-55.5	-55.1	
Tin	2,310	0.0	7.7	-32.4	-38.3	
Nickel	373,314	-0.4	-2.1	0.5	0.5	
NICKEI	010,014	-0.4	-2.1	0.0	0.0	
						<u> </u>
















State One Stockbroking Ltd AFSL 247100 1|Page

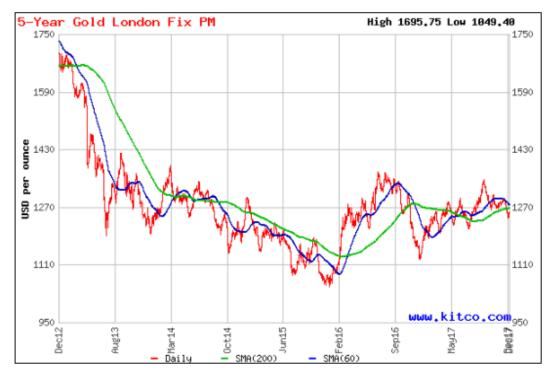


PRECIOUS METALS COMMENTARY


Gold and silver prices were ending the U.S. day session moderately higher Monday. The precious metals bulls started out the week with some carryover momentum after posting good gains late last week. There are now chart clues that gold, silver and even platinum have put in near-term market bottoms. The weaker U.S. dollar index today worked in favor of the metals market bulls. February Comex gold was last up \$8.40 an ounce at \$1,265.90. March Comex silver was last up \$0.137 at \$16.20 an ounce.

World stock markets were mostly higher Monday and U.S. stock indexes hit record highs, again. There is growing optimism in the world marketplace that the U.S. Congress will soon pass tax-reform legislation that would likely to spur better U.S. economic growth. The "risk-on" trading/investing attitudes in the world marketplace at present are still limiting the upside for the safe-haven gold and silver markets.

U.S. economic data due for release Monday was light and included the NAHB housing market index. Looking for trading volumes to begin to dwindle as the trading week progresses ahead of the Christmas holiday weekend. Source: Kitco



5 Year Gold London Fix PM Daily with 60 and 200-day moving averages



General Advice Warning

The contents of this document have been prepared without taking account of your objectives, financial situation or needs. You should, before taking any action to acquire or deal in, or follow a recommendation (if any) in respect of any of the financial products or information mentioned in this document, consult your own investment advisor to consider whether that is appropriate having regard to your own objectives, financial situation and needs. Whilst State One Stockbroking Ltd believes information contained in this document is based on information which is believed to be reliable, its accuracy and completeness are not guaranteed and no warranty of accuracy or reliability is given or implied and no responsibility for any loss or damage arising in any way for any representation, act or omission is accepted by State One Stockbroking Ltd or any officer, agent or employee of State One Stockbroking Ltd. If applicable, you should obtain the Product Disclosure Statement relating to the relevant financial product mentioned in this document (which contains full details of the terms and conditions of the financial product) and consider it before making any decision about whether to acquire the financial product.

Disclosure

The directors and associated persons of State One Stockbroking Ltd may have an interest in the financial products discussed in this document and they may earn brokerage, commissions, fees and advantages, pecuniary or otherwise, in connection with the making of a recommendation or dealing by a client in such financial products. State One Stockbroking Ltd has also received a commission on the preparation of this research note. The Research Analyst who prepared this report hereby certifies that the views expressed in this research document accurately reflect the analyst's personal views about the company and its financial products. The research analyst has not been and will not be receiving direct or indirect compensation for expressing the specific recommendations or views in this report. This research at all times remains the property of State One Stockbroking Ltd. And as such cannot be reprinted, distributed, copied, posted on the internet, in part or whole, without written prior approval from the Executive Director of State One Stockbroking Ltd.

Alan Hill Executive Chairman Phone: +61 8 9288 3388 ahill@stateone.com.au

Morris Levitzke Equities Advisor Phone: +61 8 9288 3315 <u>mlevitzke@stateone.com.au</u>

Dawn Chia Business Development Manager Phone: +61 8 9288 3336 Dawn.Chia@stateone.com.au Ric Heydon Equities & Derivatives Advisor Phone: +61 8 9288 3307 rheydon@stateone.com.au

Graeme Johnson Equities & Derivatives Advisor Phone: +61 8 9288 3316 gjohnson@stateone.com.au

David Zhang Equities Advisor Phone: +61 2 9024 9130 dzhang@stateone.com.au Mark Sullivan Institutional Dealer Phone: +61 2 9024 9134 msullivan@stateone.com.au

Yitz Barber Equities Advisor Phone: +61 2 9024 9107 ybarber@stateone.com.au

David Brennan Senior Investment Analyst Phone: +61 2 9024 9142 <u>dbrennan@stateone.com.au</u> Thomas Tan Equities Advisor Phone: +61 2 9024 9131 ttan@stateone.com.au

Tammie Wong Equities Advisor Phone: +61 2 9024 9133 twong@stateone.com.au

Disclosure: State One Stockbroking Ltd ABN 95 092 989 083 is holder of AFS Licence Number 247100 and an ASX and Chi-X Market Participant. State One Stockbroking Ltd and/or its associated entities, directors, authorised representatives, employees and associated persons of State One may have an interest in the financial products discussed in this document and they may earn brokerage, commissions, fees and advantages, pecuniary or otherwise, in connection with the making of a recommendation or dealing by a client in such financial products. Further, State One Stockbroking Ltd and/or its affiliated companies may have acted as manager or co-manager of a public offering of any such securities or may have provided corporate finance to the companies referred to in the report. Whilst State One Stockbroking Ltd and is related companies believes information contained in this document is based on information which is believed to be reliable, its accuracy and completeness are not guaranteed and no warranty of accuracy or reliability is given or implied and no responsibility for any loss or damage arising in any way for any representation, act or omission is accepted by State One or any officer, agent or employee of State One Stockbroking Ltd or any related company. Nor do they accept any liability or responsibility arising in any way (including negligence) for errors in, or omissions from, this document or advice.