
STATE ONE STOCKBROKING LTD ABN 95 092 989 083 LAESI 247 100 Level 14 172 St Georg PERTH WA 6 PO Box 76255 CI CITERO

ABN 95 092 989 083 | AFSL 247 100 Participant of ASX, Chi-X, Sydney Stock Exchange Level 14 172 St Georges Terrace PERTH WA 6000 PO Box 7625 CLOISTERS SQUARE WA 6850 P: +61 8 9288 3388 Suite 606, Level 6 83 York Street SYDNEY NSW 2000 PO Box R1931 ROYAL EXCHANGE NSW 1225 P: +61 2 9024 9100

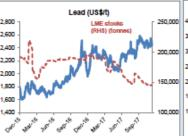
Daily Resources Overview

Commodity price mo		10.11				
Commodity Precious Metals (COMEX)	Price	1D %ch	1M %ch	1Y %ch	YTD %ch	
Gold (US\$/oz)	1248.50	-0.4	-2.6	6.8	9.1	Gold & Silv
Silver (US\$/oz)	15.86	0.1	-6.9	-6.8	-0.4	1,400
Platinum (US\$/oz)	888.28	-1.2	-4.7	-5.3	-1.7	
Industrial Metals (LME)	000.20		-1.7	-0.0	-1.7	1,300
Copper (US\$/t)	6536.75	0.1	-4.2	13.1	18.4	
Aluminium (US\$/t)	1992.00	0.0	-4.7	15.1	16.9	1,200
Lead (US\$/t)	2447.25	0.7	-2.2	7.7	22.4	
Zinc (US\$/t)	3090.00	-0.3	-4.5	15.7	20.8	1,100 Gold (LHS)
Tin (US\$/t)	19450.00	0.1	0.0	-7.0	-7.9	Good (Line)
Nickel (US\$/t)	10890.50	-0.9	-13.9	-1.5	9.3	1,000 Dec-15 Apr-16 Aug-16
Bulks						
Iron Ore (US\$/t)	69.35	5.6	n/a	n/a	n/a	
Coking Coal (US\$/t)	236.10	2.1	30.8	-19.1	4.5	
Thermal Coal (US\$/t)	96.84	3.7	-0.6	3.1	2.5	
Energy						0.000
Brent Crude (US\$/bbl)	63	1.9	0.2	12.2	8.2	8,000 n
Natural Gas (US\$/MMBtu)	2.79	0.5	-13.3	-24.3	-24.0	A.
Uranium (US\$/lb)	25.25	0.0	23.2	36.9	23.5	7,000 -
Softs				44.0	10.0	
Wheat (USd/bu)	419	-0.6 -1.8	-5.6 -5.3	-11.6 -22.9	-12.3 -24.4	6,000 -
Sugar (USd/lb)	14 353	-1.8	-5.3	-22.9	-24.4 -9.3	🛛 🔼 AL 🕅
Com (USd/bu) Soy (USd/bu)	353	-0.2	-2.4	-10.0	-9.3 -0.3	5,000
Cotton (USd/lb)	990 74	-0.2	-0.9	-2.4	-0.3	
Other	14	-0.7	1.4	3.2	4.5	4,000
	431	1.0	-0.1	1.7	2.0	Serve warts warts serve
CRB Comdty Index			-9.1	1.1	2.0	
Global resource shar	Sector	1D %ch	1M %ch		YTD %ch	
Company Name		-0.1		1Y %ch	-14.6	
Barrick Gold	Gold		-2.4	-11.7		Tin (U
Newmont Goldcorp	Gold Gold	-1.4 -0.5	-0.3 -9.7	8.0 -9.4	3.9	24,000
Anglo Platinum	Platinum	-0.5	-9.7	21.4	32.2	21,000 -
Anglo American	Diversified	1.6	-8.1	12.4	17.6	
BHP Billiton PLC	Diversified	1.0	-3.2	4.6	8.4	18,000 🔨 🏑 🎢
Rio Tinto PLC	Diversified	0.8	-6.1	7.6	9.8	
Teck Resources	Diversified	1.1	8.5	0.7	10.1	15,000 -
Glencore	Diversified	2.2	-4.7	17.1	26.7	V (RHS
Vale	Iron Ore	#N/A N/A	9.4	25.6	42.9	12,000
Fortescue	Iron Ore	-0.2	-6.2	-31.7	-22.6	OPENTO HERE HERE DEP
South32	Diversified	0.0	-4.2	9.9	17.1	
China Shenhua	Coal	0.7	-2.4	38.6	53.2	
Freeport McMoRan	Copper	0.9	3.9	-5.0	13.5	
Antofagasta	Copper	0.8	-7.6	18.1	32.4	Lead (
Alcoa	Aluminium	2.0	-3.7	29.2	47.4	2,600 -
Chinalco	Aluminium	2.9	-15.7	39.6	53.1	2,400
Rusal	Aluminium	1.9	-10.3	40.0	49.4	200 11
Norilsk Nickel Timah PT	Nickel	-0.4	-12.9	-4.6	2.4	2200
	Tin Zinc	1.3 1.0	-12.7 -11.1	-36.3 4.6	-26.5 9.9	2,000
Boliden Cameco	Zinc Uranium	-0.4	12.2	-4.4	-5.1	1,800
Arcelor Mittal	Steel	1.0	5.2	14.8	25.7	1,600
						مي مي مي مي ا
Commodity currency	Spot Spot	1D %ch	ed = weakn 1M %ch	ess against u 1Y %ch	YTD %ch	Jacob warth yarth garth garth
Cross-rate AUD/USD	0.75	0.0	-2.0	0.2	4.2	
USD/ZAR	13.67	0.5	3.5	-0.1	0.5	
			-1.3	2.5	-1.2	
USD/BRL	3.20				1.44	US\$/t Iron Ore &
	3.29 1.29	0.0		21	4.6	
USD/CAD	3.29 1.29 59.13	0.0	-1.3 0.2	2.1 7.1	4.6 4.1	100
USD/CAD USD/RUB	1.29	0.0	-1.3	2.1 7.1 4.1		
USD/CAD USD/RUB USD/CNY	1.29 59.13 6.62	0.0 0.1	-1.3 0.2	7.1	4.1	100 - 80 -
USD/CAD USD/RUB USD/CNY LME warehouse inve	1.29 59.13 6.62 entories	0.0 0.1 0.0	-1.3 0.2 0.1	7.1 4.1	4.1 4.9	100 80 - 60 -
USD/CAD USD/RUB USD/CNY LME warehouse inve Commodity	1.29 59.13 6.62 mtories Tonnes	0.0 0.1 0.0 1D %ch	-1.3 0.2 0.1 1M %ch	7.1 4.1 1Y %ch	4.1 4.9 YTD %ch	100 - 80 -
USD/CAD USD/RUB USD/CNY LME warehouse inve Commodity Copper	1.29 59.13 6.62 mtories Tonnes 195,150	0.0 0.1 0.0 1D %ch 0.8	-1.3 0.2 0.1 1M %ch -25.9	7.1 4.1 1Y %ch -11.7	4.1 4.9 YTD %ch -39.4	100 - 80 - 60 -
USD/CAD USD/RUB USD/CNY LME warehouse inve Commodity Copper Aluminium	1.29 59.13 6.62 mtories Tonnes 195,150 1,094,525	0.0 0.1 0.0 1D %ch 0.6 -0.3	-1.3 0.2 0.1 1M %ch -25.9 -7.0	7.1 4.1 1Y %ch -11.7 -48.1	4.1 4.9 YTD %ch -39.4 -50.4	100 80 - 60 - 40 -
USD/CAD USD/RUB USD/CNY LME warehouse inve Commodity Copper Aluminium Lead	1.29 59.13 6.62 mtories Tonnes 195,150 1,094,525 145,300	0.0 0.1 0.0 1D %ch 0.6 -0.3 0.1	-1.3 0.2 0.1 1M %ch -25.9 -7.0 -1.0	7.1 4.1 1Y %ch -11.7 -48.1 -22.4	4.1 4.9 YTD %ch -39.4 -50.4 -25.5	100 60 40 20
USD/CNY LME warehouse inve Commodity Copper Aluminium Lead Zinc	1.29 59.13 6.62 Tonnes 195,150 1,094,525 145,300 201,125	0.0 0.1 0.0 1D %ch 0.6 -0.3 0.1 -0.7	-1.3 0.2 0.1 1M %ch -25.9 -7.0 -1.0 -1.0 -16.7	7.1 4.1 1Y %ch -11.7 -48.1 -22.4 -54.2	4.1 4.9 YTD %ch -39.4 -50.4 -25.5 -53.0	100 60 40 20 80 40 80 40 80 40 80 40 80 40 80 40 80 40 80 40 80 80 80 40 80 80 80 80 80 80 80 80 80 80 80 80 80
USD/CAD USD/RUB USD/CNY LME warehouse inve Commodity Copper	1.29 59.13 6.62 mtories Tonnes 195,150 1,094,525 145,300	0.0 0.1 0.0 1D %ch 0.6 -0.3 0.1	-1.3 0.2 0.1 1M %ch -25.9 -7.0 -1.0	7.1 4.1 1Y %ch -11.7 -48.1 -22.4	4.1 4.9 YTD %ch -39.4 -50.4 -25.5	100 60 40 20 8



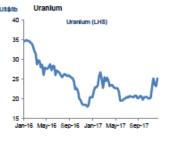













State One Stockbroking Ltd AFSL 247100 1|Page



PRECIOUS METALS COMMENTARY

Gold is ending its worst week since July as investors see a resurgence in the U.S. dollar ahead of a major week of central bank meetings. Analysts add that in the current environment, gold prices are vulnerable to lower prices in the near term

Federal Reserve and ECB On Tap Next Week

The declines in the precious metals markets has helped sour investor optimism as many analysts see lower prices in the near-term. Analysts note that the Federal Reserve interest rate decision, with the European Central Bank (ECB) decision announced the next day, are two big hurdles for the yellow metal next week.

"The Fed is going to hike rates and there is a chance that the ECB is hawkish. These are not good catalysts for gold next week," said Adam Button, currency strategist at Forexlive.com. "Technically, gold looks vulnerable. Clearly momentum is lower and we could fall to \$1,220."

Christopher Vecchio, senior currency strategist at DailyFX.com, said that he is also looking for lower prices in the near-term as the current environment of rising bond yields with low inflation is not a great environment for gold.

"The fact of the matter is, stocks are doing well, short-term yields are moving higher and I think we could see lower prices," he said. "I think we could fall to \$1,243 before we find some significant support."


A December Rate Hike Is a Done Deal, But What About 2018?

CME 30-day Fed Funds futures are pricing in a 100% chance of a rate hike next week but the question on everyone's mind is what will happen in 2018.

Markets are only pricing in a 50% chance of two rate hikes by November 2018.

The Federal has forecasted three interest rate hikes next year. However, many analysts are raising doubts about those projections, especially as inflation remains constrained.

Source: Kitco



AUSTRALIA MARKET COMMENTARY


Australian shares are set to open higher, building on Friday's advance, as overseas markets closed up in the wake of the latest upbeat US jobs report. ASX futures were up 23 points. The Australian dollar was steady, hovering near the US75.00¢ mark.

Shares ended with gains on Friday with utility companies putting a bit of a spark into the benchmark at the end of lacklustre week. The S&P/ASX 200 index advanced 16 points over the five sessions, or 0.3 per cent, to 5994 while the broader All Ordinaries climbed the same amount in points and percentage terms to 6077. On Friday the benchmark top 200 measure climbed 19 points.

The heavyweight listed banking sector, dominated by lenders CBA, Westpac, ANZ and NAB, fell **0.4 per cent over the week.** Miners lost 0.9 per cent over the week after gyrations in the metal markets pulled the sector down. Volatility in commodity prices offset a boost to sentiment around the sector after broker Citi during the week turned positive on many of the big names.



CBA Daily Chart (Source: Thomson Reuters)



US MARKET COMMENTARY

Sir Jonathan Ive has resumed his leadership of Apple's design team, two years after he stepped back from day-to-day managerial responsibilities to focus on its new headquarters. The British designer has helmed the look and feel of Apple's products since 1996, from the brightly coloured iMacs to the latest Apple Watch. In 2015, Sir Jonathan was simultaneously promoted to become Apple's chief design officer, while also delegating direct management duties to Richard Howarth, vice-president of industrial design, and Alan Dye, vice-president of user interface design.

Apple is close to buying Shazam, the music-recognition service that is one of the App Store's most popular apps, in a deal that could help bolster the iPhone maker's music streaming service. People familiar with the matter say the deal, news of which was first reported by TechCrunch, could be announced as soon as next week. Teva Pharmaceutical's US-listed shares received a shot in the arm on Friday following a report that the struggling Israeli drugmaker could be looking to cut up to 10,000 jobs in a bid to reduce costs and pay down its debt pile.

Wall Street regained some of its rigour on Friday, with sentiment boosted by a better-than-expected November jobs report. The S&P 500 was up 0.4 per cent at 2,646.31 in early trading, with all the major sectors – barring consumer staples – advancing. The Dow Jones Industrial Average crept 0.2 per cent higher to 24,255.41, while the Nasdaq Composite meanwhile tacked on 0.7 per cent to 6,858.83.



APPLE Daily Chart (Source: Thomson Reuters)



General Advice Warning

The contents of this document have been prepared without taking account of your objectives, financial situation or needs. You should, before taking any action to acquire or deal in, or follow a recommendation (if any) in respect of any of the financial products or information mentioned in this document, consult your own investment advisor to consider whether that is appropriate having regard to your own objectives, financial situation and needs. Whilst State One Stockbroking Ltd believes information contained in this document is based on information which is believed to be reliable, its accuracy and completeness are not guaranteed and no warranty of accuracy or reliability is given or implied and no responsibility for any loss or damage arising in any way for any representation, act or omission is accepted by State One Stockbroking Ltd or any officer, agent or employee of State One Stockbroking Ltd. If applicable, you should obtain the Product Disclosure Statement relating to the relevant financial product mentioned in this document (which contains full details of the terms and conditions of the financial product) and consider it before making any decision about whether to acquire the financial product.

Disclosure

The directors and associated persons of State One Stockbroking Ltd may have an interest in the financial products discussed in this document and they may earn brokerage, commissions, fees and advantages, pecuniary or otherwise, in connection with the making of a recommendation or dealing by a client in such financial products. State One Stockbroking Ltd has also received a commission on the preparation of this research note. The Research Analyst who prepared this report hereby certifies that the views expressed in this research document accurately reflect the analyst's personal views about the company and its financial products. The research analyst has not been and will not be receiving direct or indirect compensation for expressing the specific recommendations or views in this report. This research at all times remains the property of State One Stockbroking Ltd. And as such cannot be reprinted, distributed, copied, posted on the internet, in part or whole, without written prior approval from the Executive Director of State One Stockbroking Ltd.

Alan Hill Executive Chairman Phone: +61 8 9288 3388 <u>ahill@stateone.com.au</u>

Morris Levitzke Equities Advisor Phone: +61 8 9288 3315 <u>mlevitzke@stateone.com.au</u>

Dawn Chia Business Development Manager Phone: +61 8 9288 3336 Dawn.Chia@stateone.com.au Ric Heydon Equities & Derivatives Advisor Phone: +61 8 9288 3307 rheydon@stateone.com.au

Graeme Johnson Equities & Derivatives Advisor Phone: +61 8 9288 3316 gjohnson@stateone.com.au

David Zhang Equities Advisor Phone: +61 2 9024 9130 dzhang@stateone.com.au Mark Sullivan Institutional Dealer Phone: +61 2 9024 9134 <u>msullivan@stateone.com.au</u>

Yitz Barber Equities Advisor Phone: +61 2 9024 9107 ybarber@stateone.com.au

David Brennan Senior Investment Analyst Phone: +61 2 9024 9142 dbrennan@stateone.com.au Thomas Tan Equities Advisor Phone: +61 2 9024 9131 ttan@stateone.com.au

Tammie Wong Equities Advisor Phone: +61 2 9024 9133 twong@stateone.com.au

Disclosure: State One Stockbroking Ltd ABN 95 092 989 083 is holder of AFS Licence Number 247100 and an ASX and Chi-X Market Participant. State One Stockbroking Ltd and/or its associated entities, directors, authorised representatives, employees and associated persons of State One may have an interest in the financial products discussed in this document and they may earn brokerage, commissions, fees and advantages, pecuniary or otherwise, in connection with the making of a recommendation or dealing by a client in such financial products. Further, State One Stockbroking Ltd and/or its affiliated companies may have acted as manager or co-manager of a public offering of any such securities or may have provided corporate finance to the companies referred to in the report. Whilst State One Stockbroking Ltd and no warranty of accuracy or reliability is given or implied and no responsibility for any loss or damage arising in any way for any representation, act or omission is accepted by State One or any officer, agent or employee of State One Stockbroking Ltd or any related company. Nor do they accept any liability or responsibility arising in any way (including negligence) for errors in, or omissions from, this document or advice.